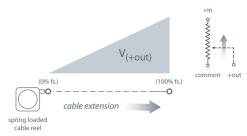




The PT1A is perfect where space and money are limited. The PT1A is part of Celesco's compact line of cable-extension transducers. Using a high cycle plastic-hybrid potentiometer, the PT1A provides a precision voltage divider position feedback signal for full-scale measurement ranges from 2 to 50 inches

The PT1A has many features to offer including 500 to 10K ohm potentiometer selection, adjustable bridge circuit and multiple measuring cable exit options.



-- bridge circuit option available, see ordering information

PT₁A

Cable Actuated Sensor Instrument Grade • Voltage Divider Output

Absolute Linear Position to 50 inches (1270 mm)

Aluminum and Polycarbonate Enclosure

Compact Design

IP65 • NEMA 4 Protection

General

Full Stroke Range

0-2 to 0-50 inches

Options

Output Signal Options voltage divider (potentiometer)

Accuracy $\pm 0.25\%$ to $\pm 0.15\%$ full stroke (see ordering information)

Repeatability $\pm 0.02\%$ full stroke **Resolution** essentially infinite

Measuring Cable .019-in. dia. nylon-coated stainless steel

Enclosure glass-filled polycarbonate and black anodized aluminum

Sensor plastic-hybrid precision potentiometer

Potentiometer Cycle

Life

see ordering information

Maximum Retraction

see ordering information

Acceleration

Weight 1 lb. max.

Electrical

Input Resistance

see ordering information

Options

Power Rating, Watt see ordering information Recommended see ordering information

Maximum Input Voltage

Output Signal Change 94% ±4% of input voltage

Over Full Stroke Range

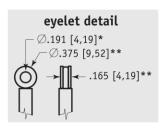
Environmental

Enclosure NEMA 4, IP 65

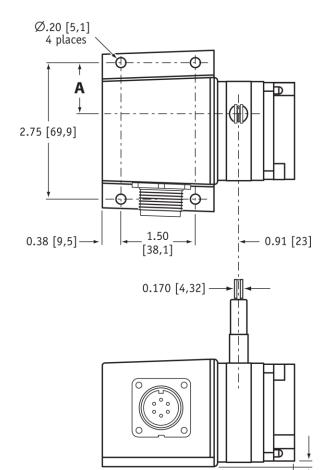
Operating Temperature -40° to 200°F (-40° to 90°C)

Vibration up to 10 g to 2000 Hz maximum

Outline Drawing



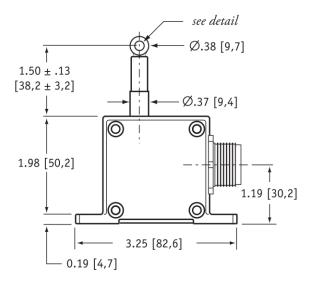
| Range | Α | | | | |
|-----------|-------------|--|--|--|--|
| 2, 10 | 1.04 [26,4] | | | | |
| 5, 25, 50 | 0.58 [14,7] | | | | |
| 15, 30 | 0.82 [20,8] | | | | |
| 20, 40 | 0.74 [18,8] | | | | |
| | inches [mm] | | | | |



* tolerance = +.005 -.001 [+.13 -.03] ** tolerance = +.005 -.005 [+.13 -.13]

- 3.85 [97,8] max.-

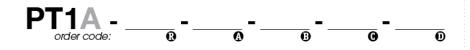
0.09 [2,2]



DIMENSIONS ARE IN INCHES [MM] tolerances are 0.03 IN. [0.5 MM] unless otherwise noted.

Ordering Information

Model Number:



Sample Model Number:

- 2.33 [59,1] →

PT1A - 30 - UP - 500 - MC4 - SG

R range:
A measuring cable exit:

i output signal:
i electrical connection:
i cable guide:

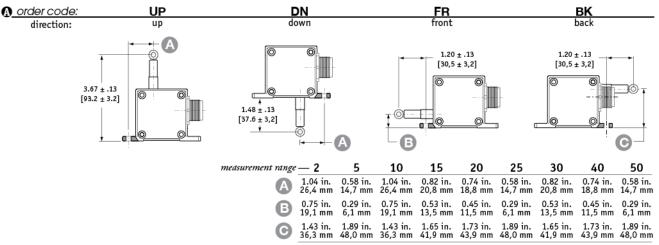
500-ohm pot. 4-pin micro connector spring-loaded guide

30 inches


Full Stroke Range:

| <u>Order code:</u> | 2 | 5 | 10 | 15 | 20 | 25 | 30 | 40 | 50 |
|---------------------------|----------|----------|----------------|--------|--------|--------|----------------|--------|--------|
| full stroke range, min: | 2 in. | 5 in. | 10 in. | 15 in. | 20 in. | 25 in. | 30 in. | 40 in. | 50 in. |
| accuracy (% of f.s.): | 0.25% | | | 0.15% | | | 0.10% | | |
| potentiometer cycle life: | 2,500,00 | 0 cycles | 500,000 cycles | | | | 250,000 cycles | | |
| cable tension (20%): | 12 oz. | 5 oz. | 12 oz. | 9 oz. | 6 oz. | 5 oz. | 9 oz. | 6 oz. | 5 oz. |
| max. cable acceleration: | 11 g | 3 g | 11 g | 5 g | 4 g | 3 g | 5 g | 4 g | 3 g |

Cable Exit:



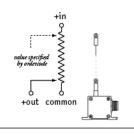
Output Signals:



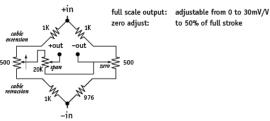
max. Input voltage and power facing, options: 500, 1k, 5k, 10k

2-inch, 5-inch range 500-ohms: 20 V AC/DC (1 W) 1K to 10K-ohms: 30 V AC/DC (1 W) 10-inch to 50-inch range 30 V AC/DC (2 W) 30 V AC/DC (2 W)

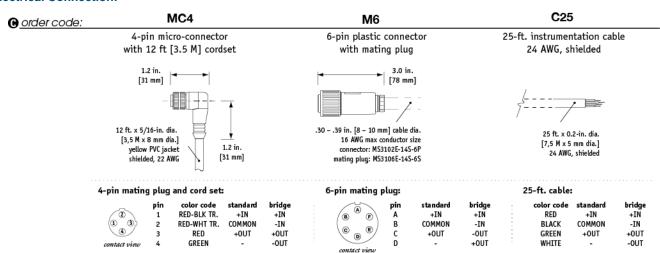
circuit options: 500, 1K, 5K, 10K



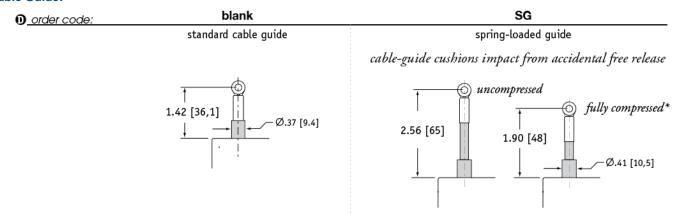
circuit option: AB (adjustable bridge)



Electrical Connection:



Cable Guide:



*note: start of full stroke range begins at full compression point (except 2-inch and 5-inch ranges).



19 Waterman Ave.Toronto,Ont. M4B1Y2
Tel:416-445-5500 Fax: 416-445-1170
Toll Free: 1-800-465-1600
Email: sales@intertechnology.com

Email: sales@intertechnology.com Website: www.intertechnology.com

TE.com/sensorsolutions

Measurement Specialties, Inc., a TE Connectivity company.

Measurement Specialties, TE Connectivity, TE Connectivity (logo) and EVERY CONNECTION COUNTS are trademarks. All other logos, products and/or company names referred to herein might be trademarks of their respective owners.

The information given herein, including drawings, illustrations and schematics which are intended for illustration purposes only, is believed to be reliable. However, TE Connectivity makes no warranties as to its accuracy or completeness and disclaims any liability in connection with its use. TE Connectivity's obligations shall only be as set forth in TE Connectivity's Standard Terms and Conditions of Sale for this product and in no case will TE Connectivity be liable for any incidental, indirect or consequential damages arising out of the sale, resale, use or misuse of the product. Users of TE Connectivity products should make their own evaluation to determine the suitability of each such product for the specific application.

© 2015 TE Connectivity Ltd. family of companies All Rights Reserved.

PT1A 12/01/2015