DELABIE

de vita

25/01/2019











UNIQUE SOLUTIONS

Today DELABIE is an international group well known for its ability to meet the needs of commercial installations.

DELABIE's products, which deliver water savings and provide tangible solutions in terms of hygiene, accessibility, safety and vandal resistance, are renowned for their reliability and durability.

AN OUTSTANDING OFFERING

As a long standing partner of commercial and healthcare stakeholders, DELABIE has developed an offering that comprises five product ranges which meet the needs of each and every customer and specifier:

- Commercial Water Controls
- Water Controls for Healthcare Facilities
- Accessibility and Hygienic Accessories
- Stainless Steel Sanitary Ware
- Specialist Water Controls



Experiencing very strong growth over the past ten years, the French DELABIE Group exports to more than 90 countries from its production site in Friville in France, and through its subsidiaries in the united Kingdom, Benelux, Germany, Poland, Spain, Portugal, United Arab Emirates (Dubai) and China (Hong Kong).

DELABIE water controls and equipment are installed wherever quality is essential. This presence is possible through the brand's conformance with most international standards, as well as the relevant standards in each country. Find more DELABIE installations by destination and country on our website: www.delabie.com.

MANUFACTURER'S EXPERTISE

An industrial enterprise from the very outset, DELABIE has kept total control of the manufacture of its products over time.

Nowadays DELABIE's teams have mastered more than thirty highly skilled trades. This unique expertise enables the company to innovate constantly and adapt its products to the needs of the market.

All DELABIE's products are quality controlled at every stage of manufacturing and are constantly subject to rigorous testing.

Total control of the production process guarantees delivery times are kept to a minimum. DELABIE's clients do not wait!











SUMMARY

Ref. 110310

FLUSH TUBE For WC pans with TEMPOMATIC, TEMPOFLUX or TEMPOCHASSE Ref. 769400	Page 4
TEMPOFLUX 2 DIRECT FLUSH VALVE Time flow dual flush 3L/6L direct flush valve Ref. 762902	Page 5
TOILET SEAT For S21/700 WC models Ref. 101819	Page 6
WALL-HUNG S21 S WC PAN Polished satin 304 stainless steel	Page 7

Flush tube

Ref. 769400

For WC pans with TEMPOMATIC, TEMPOFLUX or TEMPOCHASSE



DESCRIPTION

Flush tube - Ref. 769400

For TEMPOMATIC, TEMPOFLUX 1 recessed / cross wall, TEMPOFLUX 2, TEMPOFLUX 3 and TEMPOCHASSE recessed / cross wall. PVC tube for recessing.
Ø 26/32mm (without connection washer).
10-year warranty.

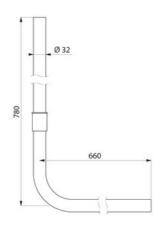
TECHNICAL FEATURES

Flush tube - Ref. 769400

Height	780mm
Length	660mm
Warranty	I C

ADVANTAGES





TEMPOFLUX 2 direct flush valve

Ref. 762902

Time flow dual flush 3L/6L direct flush valve



DESCRIPTION

TEMPOFLUX 2 direct flush valve - Ref. 762902

Recessed time flow valve for direct flush:

Multipurpose recessing housing.

Chrome-plated metal wall plate Ø 195mm.

Recessing depth can be adjusted from 0 - 20mm.

3L/6L dual flush, can be adjusted to 2L/4L.

Soft-touch operation.

Vacuum breaker.

Integrated stopcock and flow rate / flush volume adjuster.

Solid brass body.

Chrome-plated metal push-button.

In-line inlet M3/4".

Outlet connection for PVC tube Ø 26/32mm.

Acoustic level complies with European standard EN 12541 class II.

Suitable for rimless WC pans.

10-year warranty.

This model does not have a waterproof recessing housing. The installer must ensure that the recessing area is waterproof and any leaks or condensation can drain away (see installation guide).

TECHNICAL FEATURES

TEMPOFLUX 2 direct flush valve - Ref. 762902

Connector	3/4"
Technology	Time flow
Flow rate	3L/6L
Standards and certifications	<u> </u>
Warranty	

ADVANTAGES



Soft-touch operation



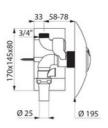
Dual flush 3L/6L



Direct flush : no stagnant water



Recessed installation



Toilet seat

Ref. 101819

For S21/700 WC models



DESCRIPTION

Toilet seat - Ref. 101819

Toilet seat with lid, 360 x 48 x 420mm. Made from Duroplast. Colour: Black. With 304 stainless steel hinges. For S21 and 700 WC models. Supplied with fixing elements. 10-year warranty.

[Formerly ref: 1108121801]

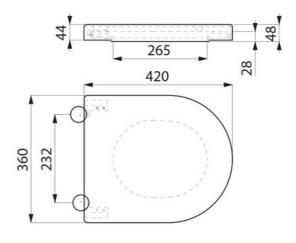
ADVANTAGES



TECHNICAL FEATURES

Toilet seat - Ref. 101819

Length	420mm
Width	360mm
Finish	Black-Duroplast
Warranty	L. C.



Wall-hung S21 S WC pan

Ref. 110310

Polished satin 304 stainless steel



DESCRIPTION

Wall-hung S21 S WC pan - Ref. 110310

Wall-hung WC pan, 360 x 350 x 535mm.

Compatible with all standard frame systems available on the market.

Elegant and simple design.

Bacteriostatic 304 stainless steel.

Polished satin finish.

Stainless steel thickness: 1.5mm.

One-piece pressed WC bowl, seam-free for easy maintenanceand better hygiene.

WC bowl surface is polished with rounded edges for easy cleaning. Concealed perimetral flushing rim.

Horizontal water inlet: Ø 55mm.

Horizontal waste outlet: Ø 100mm.

Water saving: works with 4L or more of water.

Shrouded pan.

Pre-drilled holes for fixing the toilet seat. Supplied with stainless steel blanking caps when installed without toilet seat lid.

Quick and easy to install from the front thanks to a stainless steel mounting frame.

Supplied with fixing plate and 6 theft prevention TORX security screws. CE marked. Complies with European standard EN 997 for 4L flush.

Weight: 11kg. 10-year warranty.

[Formerly ref: 0112030001]

ADVANTAGES



Bacteriostatic 304 stainless steel



Polished bowl surface

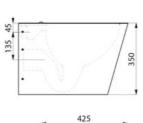


Elegant and simple design

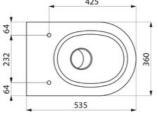
TECHNICAL FEATURES

Wall-hung S21 S WC pan - Ref. 110310

Height	350mm
Length	535mm
Width	360mm
Thickness	1.5mm
Finish	304 polished satin stainless steel
Standards and certifications	C€
Warranty	







NOTES			