Product data sheet

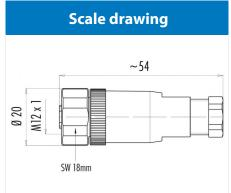
Automation technology - sensors and actuators

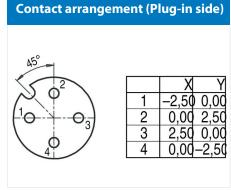


Product description M12-A female cable connector, Contacts: 4, 6.0 - 8.0 mm, not shielded, screw clamp, IP67, UL

M12-A series 713 Order number 99 0430 282 04







You can find the component part drawing and assembly instructions on the next page.

Technical data

General values

Connector design Connector locking system Termination Wire gauge (mm) Wire gauge (AWG) Cable outlet Upper limit temperature Lower limit temperature Customs tariff number Packaging Unit

Cable data

Approval 1

female cable connector screw 85369010 100

screw clamp max. 0.75 mm² max. 18 6.0 - 8.0 mm 85 °C – 40 °C

UL

Electrical values

Rated current (40 °C) 4 A (3 A UL) Rated voltage 250 V Rated impulse voltage 2500 V Pollution degree Overvoltage category П Insulating material group $> 10^{8} \, \Omega$ Insulation resistance EMC compliance not shielded Degree of protection Mechanical operation > 100 Mating cycles

Material

Contact material Contact plating Contact body material Housing material Locking material REACH SVHC

CuZn (brass) Au (gold) PA PA stainless steel CAS 96-45-7 (Imidazolidine-2-thione) CAS 7439-92-1 (Lead)

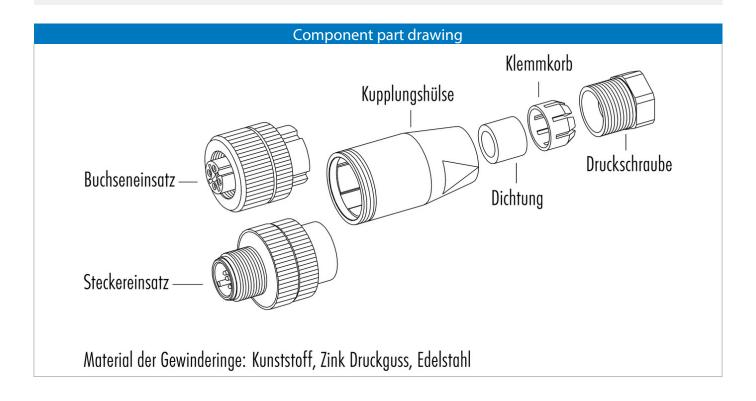
Product data sheet

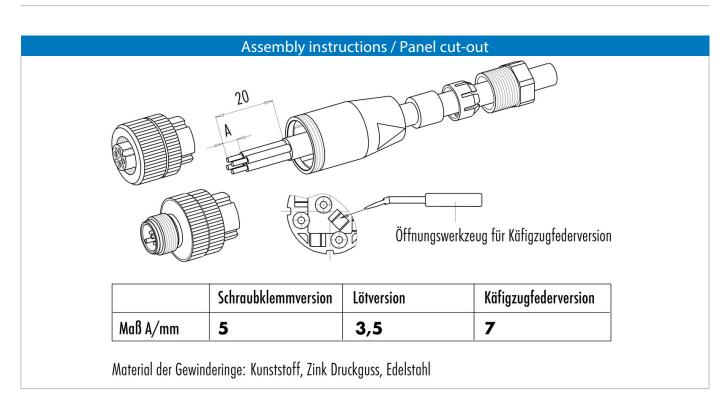
Automation technology - sensors and actuators



Product description M12-A female cable connector, Contacts: 4, 6.0 - 8.0 mm, not shielded, screw clamp, IP67, UL

Area M12-A series 713 Order number 99 0430 282 04





Product data sheet

Automation technology - sensors and actuators



Product description M12-A female cable connector, Contacts: 4, 6.0 - 8.0 mm, not shielded, screw clamp, IP67, UL

Area M12-A series 713 Order number 99 0430 282 04

Security notices

The connector must not be connected or separated under load. Non-observance and incorrect use can result in personal injury.

The connectors are designed for use in plant, control system and electrical equipment. The end user is responsible for checking whether the connectors are suitable for use in other applications.

To prevent the connector being opened unintentionally when used in electrical circuits containing hazardous life parts, the thread between the housing and the connector head must be secured using a suitable cyanoacrylate adhesive. This does not apply to connectors used in SELV and PELV circuits according to IEC 61140 (EN 61140, VDE 0140-1).

Connectors used in electrical circuits containing hazardous life parts must only be assembled and used by or under the supervision of persons with the requisite electrotechnical training, taking the applicable regulations and standards into account.

Connectors with degree of protection IP 67 and IP 68 are not suitable for use under water. When used outdoors, the connectors must be separately protected against corrosion. For further information about IP degrees of protection refer to 'Technical support' in the Download Centre.

To lock the cable connector to the equipment connector, the threaded ring is tightened until it is 'finger-tight' (approx. 50 cNm).